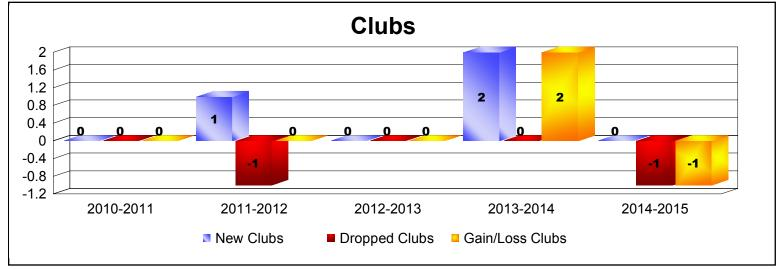
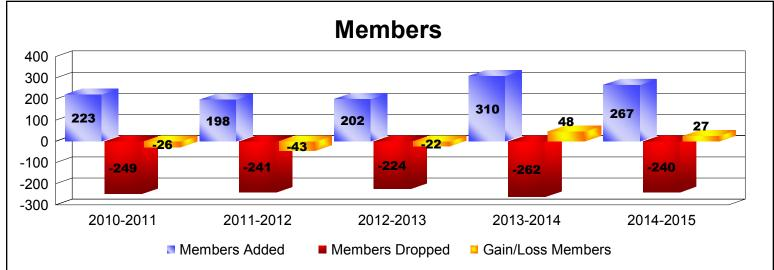
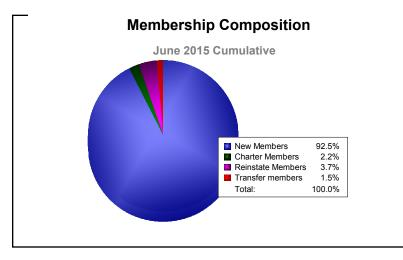
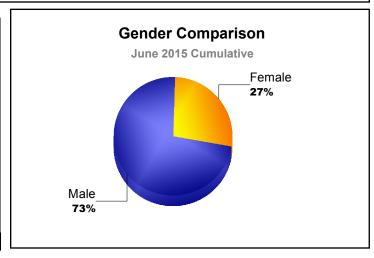
District 5M 8 As of June 2015 Cumulative

Year	New Clubs	Dropped Clubs	Gain/ Loss Clubs	New Members	Charter Members	Reinstate Members	Transfer Members	Total Member Added	Total Members Dropped	Gain/ Loss Members
2010-2011	0	0	0	203	0	13	7	223	-249	-26
2011-2012	1	-1	0	154	31	8	5	198	-241	-43
2012-2013	0	0	0	187	0	10	5	202	-224	-22
2013-2014	2	0	2	207	89	7	7	310	-262	48
2014-2015	0	-1	-1	247	6	10	4	267	-240	27
Average	1	0	0	200	25	10	6	240	-243	-3









MBR0065 Page 1 of 1 7/23/2015 9:07:24AM